




NSW Education Standards Authority


2021 Higher School Certificate

RULES AND PROCEDURES















NSW Education Standards Authority



RULES AND PROCEDURES

© NSW Education Standards Authority 2020

GPO Box 5300 Sydney NSW 2001 Australia Tel: (02) 9367 8111

Cover image (modified for cover): Alice Maltman, *Untitled* (detail), painting, Ravenswood School for Girls, 2019 Visual Arts student

DSSP-29319

Contents

My ch	necklist	4
Earl	ly in Year 12	4
Terr	m 2	4
Terr	m 3	4
Terr	m 4	4
About	t this guide	5
List of	f abbreviationsf	5
NSW .	Students Online	5
1 Sen	nior study options	6
1.1	Understanding HSC pathways	6
1.2	Leaving without your HSC	7
2 Bef	ore you start your HSC	7
2.1	Maintaining honesty and integrity	7
2.2	Understanding malpractice	8
3 Earl	ly in Year 12	9
3.1	Meeting HSC eligibility requirements	9
3.2	Confirming your entry for the HSC	10
3.3	Changing or correcting your entry, school or contact details	10
3.4	Applying for disability provisions	11
4 Teri	ms 2 and 3	12
4.1	Completing your school-based assessments	12
4.2	Completing your courses and work placements	13
4.3	Planning for exams and getting your timetable	14
4.4	Completing performance exams and submitted works	14
5 Teri	m 4	17
5.1	Attending your exams	17
5.2	Bringing the right equipment	18
5.3	Following exam room procedures	19
5.4	Conducting yourself during exams	20
5.5	Applying for illness or misadventure	21
5.6	Appealing an assessment rank	22
6 Res	sults	22
6.1	Getting your HSC results	22
6.2	Understanding different course records	23
6.3	Getting course reports or a RoSA	23
6.4	Finding out your ATAR	24
7 Cop	pyright and privacy	24
7.1	Using your material	24
7.2	Giving your details to other organisations	24
7.3	Recognising your achievement	24

My checklist

Early i	n Year 12
	Read this guide
	Check that I am eligible for the HSC (if appropriate)
	Make sure that my personal details and courses, including entry for any optional exams in English Studies, Mathematics Standard 1 or VET, are correct on my Confirmation of Entry
	Request an ATAR if I plan to apply to university
	Read the Student Declaration on my Confirmation of Entry, then sign and return it to my school
	Go to <i>Students Online</i> to update my PIN and check my postal address, personal email address and mobile number
	Read and become familiar with course and assessment requirements
	Talk to my school if I think I might be eligible for disability provisions
Term 2	2
	Get my personal HSC exam timetable from Students Online
	Check that all my exams appear, including performance and optional exams
Term 3	3
	Confirm my dates for project submissions, performance exams and oral exams
	Submit projects on the due dates
	Attend performance and oral exams
Term 4	4
	Check my exam timetable and the equipment I need
	Attend and make a serious attempt at every exam
	Submit an illness/misadventure application if required
	Check my assessment ranks in Students Online after the last exam
	Check that my <i>Students Online</i> account uses my personal email address, not my school email address
	Note my student number and PIN so I can get my results online

About this guide

All students entered for a 2021 HSC course must read this Higher School Certificate (HSC) Rules and Procedures Guide.

In signing your Confirmation of Entry (see section 3.2, Confirming your entry for the HSC), you are certifying that you have read this guide.

The *Education Act 1990* (NSW) governs the award of the HSC. The NSW Education Standards Authority (NESA), under this Act, grants certificates to students who comply with the Act and NESA requirements.

The main rules and requirements for the HSC are set out in this guide.

Students can obtain more detailed explanations of the rules and requirements by referring to the Assessment Certification Examination website (ace.nesa.nsw.edu.au).

List of abbreviations

AQF Australian Qualifications Framework
ATAR Australian Tertiary Admission Rank

HSC Higher School Certificate

NESA New South Wales Education Standards Authority

PDF Portable Document Format

RoSA Record of School Achievement

RPL Recognition of Prior Learning

RTO Registered Training Organisation

TAFE NSW Technical and Further Education New South Wales

UAC Universities Admissions Centre

VET Vocational Education and Training

NSW Students Online

The Students Online (studentsonline.nesa.nsw.edu.au) website is an important channel of communication between you and NESA. Students Online features information and advice to help you throughout your HSC study, and has a personal account area for each student.

Log in with your student number and PIN to access your account. See your personal study details such as your exam timetable, assessment ranks, Years 10 and 11 grades, and HSC results

If you have not already used *Students Online* to see your Year 10 and Year 11 grades, ask your school to submit your email address to NESA. You will then be able to activate your account.

1 Senior study options

1.1 Understanding HSC pathways

While most students complete their HSC over two years during Years 11 and 12, there are other options. If you want to study while you work, care for your family or, for example, take part in elite sports or cultural activities, one of these five pathways may suit you.

Pathway	Description
1. Accumulating	You can take up to five consecutive years to finish your studies, starting from the first year you complete an HSC course. After five years, you must have met all HSC requirements.
2. Repeating	You can repeat one or more courses within the five years (see pathway 1) without penalty. Your Record of Achievement will show the results of all attempts. The Universities Admissions Centre (UAC) will calculate your Australian Tertiary Admission Rank (ATAR) from your most recent HSC results.
3. Credit Transfer and Recognition of Prior Learning (RPL)	You may be able to count courses you did at TAFE or other educational institutions (independent of school) towards your HSC as Credit Transfer. Or you may not need to complete some course components if you can show that you have met the necessary outcomes in another way via RPL, such as through interstate study. This may apply to a Preliminary course, part of a Preliminary course or part of an HSC course.
4. Accelerating	You may be able to complete an HSC course and sit for the HSC exam in that course before you are in Year 12, and accumulate these results.
5. Undertaking a school-based apprenticeship or traineeship	You can start an apprenticeship or complete a traineeship while you study at school. A school-based apprenticeship or traineeship combines paid work, training and school studies. You will gain an industry recognised national VET qualification and credit towards your HSC.

1.2 Leaving without your HSC

If you decide to leave school before completing your HSC, you have three other options to show your achievements and credentials:

- **eRecord:** You can retrieve a record of your grades from *Students Online* at any time until 30 June the year after you complete your HSC.
- Record of School Achievement (RoSA): You may be eligible for a RoSA if you meet certain criteria. The RoSA shows your courses and grades for Years 10 and 11, and any HSC courses you have taken.
- **Reading, writing and numeracy test results:** You can take optional online minimum standard reading, writing and numeracy tests and show the results to potential employers.

Talk to your teachers about the RoSA and the reading, writing and numeracy tests, if you are thinking about leaving before you complete the HSC. You should also talk to your school about how to request your RoSA credentials..

2 Before you start your HSC

2.1 Maintaining honesty and integrity

Honesty is key for all students and staff

All HSC candidates, their teachers and others who guide them must comply with our Honesty in Assessment Standard to maintain the integrity of the HSC. You should also read your course syllabuses and related NESA policies, such as those on malpractice and completion of a course on our website.

You must be honest when completing all your assessment tasks, exams and submitted works. You will be marked only on the quality and originality of the work **you** have produced.

Always acknowledge your sources

You must acknowledge any part of your work that was written, created or developed by someone other than you. This includes any material from other sources, for example books, journals, electronic resources and the internet. Or for practical works, this includes unacknowledged work undertaken by others. You do not need to formally acknowledge material that you learnt from your teacher in class.

2.2 Understanding malpractice

Cheating of any kind is unacceptable

Behaving dishonestly to gain unfair advantage in assessments or exams is malpractice or cheating. Any form of malpractice, including plagiarism, is unacceptable. We treat these allegations very seriously. Detected malpractice will limit your marks and jeopardise your HSC. Serious and deliberate malpractice is corrupt conduct, which we can report to the Independent Commission Against Corruption.

Malpractice includes:

- · copying part or all of someone else's work and presenting it as your own
- using material directly from books, journals, CDs or the internet without giving its source
- building on someone else's ideas without giving their source
- buying, stealing or borrowing someone else's work and presenting it as your own
- submitting work that someone else, for example a parent, tutor or subject expert, substantially contributed to
- using someone else's words, ideas, designs or work in projects and performance tasks without giving their source
- paying someone to write or prepare material and presenting it as your own
- not acknowledging any work completed by others for your submitted work or performance
- breaching school exam rules
- cheating in an HSC exam
- using non-approved aids in an assessment task
- giving false reasons for not handing in work by the due date
- · helping another student to engage in malpractice.
- being responsible for actions done or omitted to be done that confer an unfair advantage in relation to the outcome of any HSC exam – or irrespective of whether such actions occur before, during or after such an exam or assessment.

You might need to prove your work

If you are suspected of malpractice, you will need to show that all unacknowledged work is entirely your own. You might need to:

- prove and explain your work process with diaries, journals, notes, working plans, sketches or progressive drafts that show how your ideas developed
- answer questions about the assessment task, exam or submitted work being investigated to show your knowledge, understanding and skills.

3 Early in Year 12

3.1 Meeting HSC eligibility requirements

Know the eligibility basics

To be eligible for the HSC, you must:

- have been granted a RoSA or equivalent that NESA considers satisfactory
- attend a NSW government school, an accredited non-government school, a TAFE or a NESA-recognised school outside NSW
- complete *HSC: All My Own Work* (or its equivalent). For further information go to educationstandards.nsw.edu.au/wps/portal/nesa/11-12/hsc/hsc-all-my-own-work, unless entered in pattern of study only comprising of Life Skills courses for Year 11 and Year 12
- satisfactorily complete courses in a Year 11 and Year 12 pattern of study required by NESA (detailed below)
- demonstrate a minimum standard of literacy and numeracy. For further information go to http://educationstandards.nsw.edu.au/wps/portal/nesa/11-12/hsc/hsc-minimum-standard
- sit for and make a serious attempt at the required HSC exams.

Certain patterns of study and course requirements apply

You must satisfactorily complete:

- a preliminary pattern of study that includes at least 12 units
- an HSC pattern of study that includes at least 10 units.

Both patterns of study must include at least:

- 6 units of Board Developed Courses
- 2 units of a Board Developed Course in English
- 3 courses of 2 or more units (either Board Developed or Board Endorsed Courses)
- 4 subjects.

Some courses have certain rules and prerequisites, for example:

- you can only enrol in an extension course, if you are enrolled in the corresponding 2-unit
- you can only enrol in an optional VET exam, if you have enrolled in the corresponding 240-hour course
- you cannot do more than one non-extension course from a subject (eg Mathematics Standard and Mathematics Advanced).

There are also specific eligibility rules for some Languages courses, such as [Language]* Beginners and [Language] in Context, to ensure your course is at the appropriate level for your experience.

Additional rules apply if you want an ATAR. The ATAR eligibility rules are determined by UAC and are published at https://www.uac.edu.au/future-applicants/atar.

NESA advises students of their ATAR eligibility on behalf of UAC. For example, the HSC pattern of study must include 10 units of examinable courses including English.

^{*} insert relevant language, eg Chinese

3.2 Confirming your entry for the HSC

Make sure you are entered for all your courses

You must be entered with NESA for all courses you are attempting this year. This includes any courses outside your school that your principal has approved, eg VET or distance education courses and study with an outside tutor.

Your school will give you a Confirmation of Entry showing:

- · your personal details
- your courses
- whether or not you are eligible for an HSC and an ATAR.

You must carefully check all your personal details such as name, date of birth, address and contact details. Advise your school if any of these need to change. You must sign the declaration on the Confirmation of Entry and return it to your school.

If you would like an ATAR so you can apply to universities, make sure your Confirmation of Entry indicates that you are eligible for an ATAR.

Your Students Online account will show key details

Your Students Online account is automatically updated as your school enters or updates your course enrolments and other details with NESA.

You can then log in with your student number and PIN to see:

- · messages from NESA
- vour personal details
- your study details, eg grades for Years 10 and 11.

You will also be able to see your:

- exam timetable
- assessment ranks
- HSC results
- VET qualification

when they become available.

3.3 Changing or correcting your entry, school or contact details

Check your Confirmation of Entry carefully

When you get your Confirmation of Entry, check it closely and tell your school about any changes (eg your name, date of birth and address details) as soon as possible, and no later than the end of Term 2. You will then receive a new Confirmation of Entry, which you must sign and return to your school. After Term 2, you are only allowed to withdraw from a course (including an Extension course).

If you transfer to another school after entering for the HSC, ensure your new school gives you a new Confirmation of Entry to sign.

Update your contact details immediately

If you change your postal address, email address or mobile phone number during your HSC, log into *Students Online* and update your details. You should provide a personal email address and mobile phone number. We need your current contact details to send you important information, for example:

- exam details
- · the status of applications, eg for disability provisions or illness/misadventure
- nominations for showcase event(s)
- your HSC results
- other relevant communications after you have left school.

If you are eligible for an ATAR, make sure you update your details with UAC also. Please visit uac. edu.au or phone 1300 275 822 from landlines or (02) 9752 0200 from mobiles..

If you are eligible for an ATAR, make sure you update your details with UAC also. Please visit uac. edu.au or phone 1300 275 822 from landlines or (02) 9752 0200 from mobiles.

3.4 Applying for disability provisions

We may approve disability provisions if you have a disability that would, in a normal exam situation, prevent you from:

- · reading the exam questions
- · communicating responses.

If you would like to apply for disability provisions, speak to your:

- principal
- school learning and support team member
- Year adviser, or
- · school counsellor.

Applications for known conditions must be submitted by the end of Term 1.

Emergency arrangements can be made, if you have an illness or injury just before the exam that affects your ability to read or respond in the exam. If this happens, please tell your principal or Year adviser immediately.

We cannot approve disability provisions to compensate you for:

- difficulty completing a course or preparing for the exam
- lack of familiarity with English.

When we have processed your application, we will send a decision letter to your principal. We will also send you a *Students Online* message that a decision has been made. Your school will provide you with this letter. If the school does not give you your decision letter, contact your school's disability provisions coordinator.

For more information on the disability provisions program, please see the NESA website (educationstandards.nsw.edu.au/wps/portal/nesa/11-12/hsc/disability-provisions).

4 Terms 2 and 3

4.1 Completing your school-based assessments

Your school will set your assessment tasks

For most Board Developed Courses, school-based assessment makes up 50% of your HSC mark and is shown on your Record of Achievement (see 6.1 Getting your HSC results).

For English Studies and Mathematics Standard 1, you will be awarded a grade, not a mark, to reflect your overall achievement on school-based assessment. School-based assessment does not contribute to the HSC mark for these courses. So if you do the optional exam, your HSC mark will be the same as your exam mark.

Schools prepare and run an assessment program for each course, in line with NESA requirements. We set which course components are assessed, and how they are weighted in the assessment and reporting documents for each syllabus. These can be found on our website.

Schools set individual assessment tasks and decide due dates and weightings for each. These tasks measure knowledge, skills and understanding for a wide range of outcomes. They may include tests, written assignments, practical activities, fieldwork and projects. When you start your HSC courses, your school will give you details of your assessment tasks, including weightings and due dates

All work that you present in an HSC assessment task or exam must be your own. Malpractice, including plagiarism, could mean that you receive zero marks for that task or exam (see 2.1 Maintaining honesty and integrity and 2.2 Understanding malpractice).

NESA moderates assessment marks for your final results

Your school uses your performance in assessment tasks to calculate your school-based assessment mark for each course. If you study a course at an institution outside your home school, that institution provides your assessment mark.

At the end of the assessment program, your school (or institution where you are studying) sends your assessment marks to us. We then moderate these marks to calculate the assessment marks that appear on your results (see 6.1 Getting your HSC results). Moderating means adjusting the marks so all school course assessment marks are on the same scale as the school exam marks for that course. Each school group's assessment marks are adjusted based on how it performs in the HSC exam. We do not change your rank order (your position in the school course) that your school submits

Your estimated mark for the following is only used if you have an upheld illness/misadventure application:

- exam mark for English Studies, Mathematics Standard 1 and VET Industry Curriculum Framework courses
- assessment mark for courses with an outside tutor.

Assessment marks for courses without external examinations are not moderated. These marks are reported as submitted by your school.

More information about moderation is available on our website (educationstandards.nsw.edu.au/wps/portal/nesa/11-12/hsc/about-HSC/moderation).

4.2 Completing your courses and work placements

Your principal certifies that you have completed a course

Your principal will certify that you have completed a Board Developed or Board Endorsed Course if, in your principal's view, there is enough evidence that you:

- 1 followed the course
- 2. applied yourself with diligence and sustained effort to the set tasks and experiences that the school provided in the course
- 3. achieved some or all of the course outcomes.

Courses that include school assessment marks: you must also make a genuine attempt at assessment tasks that make up over 50% of the possible school assessment marks for that course.

Most VET Industry Curriculum Framework courses and some VET Board Endorsed courses: you must undertake set work placement hours to develop industry competencies and practise learned skills. You must complete any required work placement to complete these courses. If mandatory work placements are not completed, your school will issue you with a non-completion of course determination.

You will receive a warning if your performance is unsatisfactory

If you are in danger of not completing a course, your school will give you a written warning in time for you to meet criteria 1 to 3 above.

If you do not complete a course:

- vou will receive no result in that course
- the course will not appear on your NESA record
- the course will not count towards your HSC pattern of study.

Your school will tell you in writing if your principal finds you did not complete a course. You will then have the right to appeal to the school against this determination. If your appeal is unsuccessful, you can appeal to NESA. Your principal will explain this to you and tell you how to appeal.

4.3 Planning for exams and getting your timetable

Check Students Online for your personal timetable

We publish the HSC exam timetable on our website in Term 2, and you can get your personal timetable through *Students Online*. Check that all your exams appear, and tell your school immediately if any courses are missing.

You must read your timetable carefully. If you miss an exam because you misread the timetable, contact your principal immediately. You cannot apply for illness/misadventure on these grounds (for further information, see 5.1 Attending your exams).

If you are studying English Studies, Mathematics Standard 1 or a 240-hour VET Industry Curriculum Framework course, you may sit for the corresponding HSC exam. You will not automatically be entered for these exams as they are not compulsory. If you want to sit for the optional HSC exam, tell your school, even if you are studying the course at TAFE NSW or other Registered Training Organisation (RTO).

Your exam mark for each Board Developed Course is based on how you perform in the external HSC exam, which we set and mark. Each exam may involve written, performance and submitted work components.

There are no external HSC exams for Life Skills courses or Board Endorsed Courses.

4.4 Completing performance exams and submitted works

Check the requirements for performance exams or submitted works

The HSC exams for the following courses include performance exams or submitted works:

- Dance
- Design and Technology
- Drama
- English Extension 2
- Industrial Technology
- Languages (except classical languages and [Language] and Literature courses)
- Music
- Science Extension*
- · Society and Culture
- Textiles and Design
- Visual Arts

Hand-in dates for all submitted works are available on the NESA website (educationstandards. nsw.edu.au/wps/portal/nesa/11-12/hsc/key-dates-exam-timetables/hsc-important-dates-practical-and-performance-exam).

* The Science Extension Scientific Research Report forms part of your school assessment mark for the course. Your report is uploaded and may be used as a reference during the Science Extension online HSC exam. You need to maintain general community standards in your HSC performances and submitted works. This means considering the values and culture of your school and its community as you develop these works. Works may not be considered suitable for showcase events if the content and presentation of the work are considered inappropriate for a general audience.

To learn more about the HSC Practical and Performance exams, go to educationstandards.nsw. edu.au/wps/portal/nesa/11-12/hsc/rules-and-processes/practical-performance-exams.

The assessment and reporting documents for each course are also on our website. They show the requirements for performances and submitted works. You should read and understand them to make sure you meet all the requirements. The marking of performances and submitted works takes into account the requirements of the course.

You cannot submit any part of a work for more than one course. If you are repeating a course that includes a submitted work, you cannot resubmit a work that has already been marked for the HSC without our permission. If you developed a major work for a previous HSC exam but did not submit it, you can only submit it for your current course if your school agrees.

Your school must certify all submitted works

For all submitted works, you will need to sign a declaration stating that:

- the work is your own
- you have properly acknowledged anyone else's words, ideas, designs or work that you have used (see 2.1 Maintaining honesty and integrity).

Your teacher will monitor and record your progress on your submitted work. Your teacher and principal must then certify that you did the work under the teacher's supervision and that it:

- is your own work
- is consistent with earlier drafts and other examples of your work
- · was finished by the due date.

If school staff cannot certify the work, you might receive fewer or zero marks. If you are planning a work that you will need to work on at home, you need your teacher's permission.

Loss or damage

We will take every care with your submitted work but are not responsible for any loss or damage sustained in transit or during marking. You should insure your work if you are concerned.

Keep copies of your submitted works if you can.

Some courses have specific exam details

Course	Performance or submitted work details
Dance	Performance exams may be held at different exam centres. Check Students Online or ask your school for details.
Design and Technology	Hand in your major project to your teacher by the due date.
Drama	Performance exams may be held at different exam centres. Check Students Online or ask your school for details. Hand in individual projects in Critical Analysis, Design, Scriptwriting and Video Drama to your teacher by the due date.
English Extension 2	Hand in your major work and reflection statement to your teacher electronically as PDFs. Your teacher will tell you if you need to submit your project in hard copy.
Industrial Technology	Hand in your major project to your teacher by the due date.
Languages	Oral exams take place in Term 3 and may be held at different exam centres. Check <i>Students Online</i> or ask your school for details.
Music	Hand in compositions and musicology essays to your teacher electronically as PDFs. Performance exams may be held at different exam centres. Check Students Online or ask your school for details.
Science Extension	Hand in your Scientific Research Report to your teacher by the due date.
Society and Culture	Hand in your Personal Interest Project to your teacher electronically as a PDF.
Textiles and Design	Hand in your Major Textiles Project to your teacher by the due date.
Visual Arts	Hand in your Body of Work to your teacher by the due date.

5 Term 4

5.1 Attending your exams

Arrive early and be prepared for each exam

On the day of the first English exam, arrive at the exam centre at least 30 minutes before the exam starts. For all other exams, arrive at least 10 minutes early. If you arrive more than an hour after an exam has started, you can enter the exam, but you will need to explain why NESA should accept your responses for marking. The presiding officer will provide you with a form to complete.

If you miss an exam because you misread the timetable, contact your principal immediately. You cannot apply for illness/misadventure on these grounds.

If you miss an exam for which there are no other exam components, for example Economics or Modern History, you will not be eligible to receive a result in that course. You must see your principal who will need to write to NESA to explain the situation. If NESA accepts the reason, you will receive zero marks for the exam, but you will retain the course and the assessment mark.

If you miss an exam for which there are multiple exam components, for example English or Visual Arts, you will:

- retain the course if you have completed the other components
- receive zero marks for the written exam you missed.

You must:

- be prepared to attend exams at your own expense at the times and exam centres that we arrange
- sit for your exams at the centres specified on your personal exam timetable, even if you studied elsewhere
- contact your school if you cannot get to your exam because of unusual circumstances, for example a flood, as you may be able to sit for the exam at another centre
- only sit for exams in courses for which you are entered. You cannot change or add courses during exams
- sit for all exams you are entered in, unless you have an illness or misadventure.

Students are reminded not to put themselves in danger by attempting to attend an exam, for example during bushfires or floods.

Tell someone immediately if you are ill or have a misadventure

If you have an illness or misadventure:

- · and cannot attend an exam, tell your principal immediately
- before the exam but you can still attend, tell the presiding officer when you arrive
- during an exam and it may have affected your performance, tell the presiding officer immediately.

If you miss an entire exam and we decline your illness/misadventure application, you will receive no result for that course and it will not appear on your NESA record. This could mean you are no longer eligible for your HSC or ATAR (see 5.5 Applying for illness/misadventure provisions).

If you are entered for an Extension course (other than Mathematics Extension 2) and do not sit

for the related 2-unit course exam, you will receive no result for either course – unless you submit an illness/misadventure application and we uphold it.

If you are an English Extension 2 or Mathematics Extension 2 candidate and you do not sit for the related Extension 1 exam, you will receive no result for either course – unless you submit an illness/misadventure application and we uphold it.

5.2 Bringing the right equipment

Know what to bring with you

You should bring the equipment you need and know what equipment is allowed for each exam. Make sure that your equipment is in good working order, because we will not uphold misadventure applications for equipment failure.

You can bring the following items into your exams:

- black pens (no eraseable pens)
- · pencils (must be at least 2B), erasers and a sharpener
- a ruler marked in millimetres and centimetres
- · highlighter pens
- a clear bottle of water with no label
- a non-programmable watch, which you must take off, place on your desk in clear view and not touch during the exam.

You need to bring certain equipment (like a calculator) for some exams. Check the list of equipment for specific exams on *Students Online* or the NESA website (educationstandards. nsw.edu.au/wps/portal/nesa/11-12/hsc/rules-and-processes/exam-equipment-list).

If you are allowed a scientific calculator, make sure you have an approved model.

If you are studying Science Extension, you need a computer that conforms to particular requirements and has had the lockdown browser loaded onto it. Speak to your teacher to make sure you have the right computer.

When equipment is listed for an exam, it means that you might need it to answer some questions. If equipment is listed as optional, it is not essential for answering any questions, but you can bring and use it if you wish.

Leave other items outside the exam room

You **must not** bring any of the following items into your exams:

- mobile phones
- programmable watches, eg smart watches
- any electronic devices (except a calculator, if allowed), including communication devices, organisers, tablets, music players, earphones or electronic dictionaries
- paper or any printed or written material (including your exam timetable)
- · dictionaries (except in language exams, if allowed)
- correction fluid or correction tape.

You cannot borrow equipment during exams. Exam staff may inspect your equipment when you enter the room, and will tell you where to place any unauthorised items. They are not responsible for these items

5.3 Following exam room procedures

Check your desk and papers carefully

Before starting each exam, you must sit at the desk that shows your name and student number. Desks may be set up differently at each exam.

Make sure that you have the correct exam paper for the course you have entered. When the supervisor asks you to, you must also check that no pages are missing from your exam paper.

You will have a set reading time for each paper. During this time, you must not write, use any equipment, including highlighters, or mark your paper in any way. Students are permitted to highlight during reading time in the Science Extension online exam only.

If you are allowed a dictionary, you can read it but you cannot write on or mark it during reading time.

Follow all written and verbal instructions

During each exam, you must:

- read the instructions and all questions carefully. Presiding officers and supervisors cannot interpret or give instructions about exam questions
- write your exam centre number and student number on all writing booklets, question and answer booklets and answer sheets (unless that information is already printed on them)
- write clearly with black pen (only use pencil if instructed to)
- write your answers in the correct answer booklets. Tell the supervisor if you use the wrong booklet, and write a note on the front and back of both booklets stating that you wrote an answer in the wrong place. Do not rewrite your answers, but make sure you label and hand in all parts of your answers
- · stop writing immediately when the supervisor tells you to
- follow the supervisor's instructions for arranging completed answers, and wait for the supervisor to collect them
- complete the Student Completion Record listing the number of booklets you used, and wait for the supervisor to check and countersign it before you leave your desk.

Take care with identifying information and avoid leaving early

During each exam, you must not:

- start writing until the supervisor tells you to (eg Reading time), or continue to write when the supervisor tells you to stop
- write your name, your school's name, or any other identifying name, symbol or mark on writing booklets, answer booklets or sheets
- write on anything other than writing books, answer booklets or other writing material provided by the presiding officer. You should not write on any other equipment including your body, clothing or tissues
- leave the room, except in an emergency. If you have to leave and want to come back to continue the exam, you must be supervised while you are out of the room
- · leave (finish) the exam in the first hour. Your school may not allow any students to leave early

- leave the exam in the last 15 minutes
- take an exam paper out of the room. Speak to your teacher if you want to see a paper afterwards
- · leave your seat without permission.

5.4 Conducting yourself during exams

Follow your school's usual rules

You must follow the day-to-day rules of the school or institution where you sit for your exams. If you do not follow these conduct rules, you may get zero marks for the exam or no result for the course. If this reduces your completed courses to less than 10 units, you may no longer be eligible for the HSC.

The presiding officer and supervisors are in charge of students from the time they assemble outside the school or institution until all students leave at the end.

Behave politely and take exams seriously

During each exam, you must:

- always follow the supervisors' instructions
- make a serious attempt at the exam by answering a range of question types (answering only
 multiple-choice questions is not considered a serious attempt you may have the course
 cancelled)
- answer in English, unless the question paper directs otherwise. If you do not write in English, you will get zero marks for your answer
- behave politely and courteously towards the supervisors and other students.

During each exam, you must not:

- cheat
- include frivolous or objectionable material
- take any of the items prohibited in section 5.2 into the room
- · speak to anyone other than a supervisor
- behave in any way likely to disturb another student or upset the running of the exam
- be affected by alcohol or illegal drugs
- eat unless approved by NESA (eg if you have diabetes)
- take any writing booklets or exam paper, whether used or not, out of the room
- write on your body (eg your arms), tissues or material that is not exam material
- leave the room if your principal requires all students to stay until each exam ends.

Supervisors can ask you to leave the exam if you do not follow these rules. You will then be reported to NESA. You could get zero marks for the exam, or your course may be cancelled. If your actions might be illegal, you may also be reported to the police.

5.5 Applying for illness/misadventure

Apply if an illness or mishap affects your exam performance

If illness or misadventure stops you from attending an exam or affects your performance in the exam, it is your right and responsibility to submit an illness/misadventure application.

To do this, ask your principal or the exam's presiding officer for an application form and the Information Guide for Students, which explain how to apply. Follow the instructions and keep the acknowledgement letter you will receive in *Students Online*.

Illness/misadventure applications are for cases where an illness or misadventure:

- · occurs immediately before or during an HSC exam, which was beyond your control, and
- prevented you from attending or diminished your exam performance.

These applications do not cover:

- · difficulty preparing or lost preparation time
- · alleged deficiencies in teaching
- · lost time or facilities for study before the formal study vacation
- misreading exam timetables
- · misreading exam instructions
- entering or sitting for the wrong exam
- long-term illness (eg glandular fever, asthma or epilepsy), unless you can show it recurred suddenly and unexpectedly during the exam period
- conditions for which you have been granted disability provisions, unless you have further unexpected difficulties
- conditions for which you should have applied for disability provisions
- · courses where you are a self-tuition student
- attending sporting or cultural events.

Always attend exams if you can, even if you have had an illness or misadventure. Speak to your principal before you decide not to attend an exam, and do not attend if a doctor advises you not to.

Understand what happens next

If you apply for illness/misadventure, you will need to include advice from a relevant independent expert, for example a doctor or police officer, to show why you could not attend the exam. We will not uphold an illness/misadventure application if we do not consider that the reason for your absence is serious.

You must lodge any illness/misadventure application for HSC written exams with NESA shortly after that exam. For performance exams or submitted works, you must apply within 1 week of the exam, performance or submission date. Your principal must sign your application. We will only consider late applications in exceptional circumstances.

If we uphold your application, you will receive either:

- your exam mark, or
- a mark calculated from your assessment mark/estimated mark or unaffected components of your exam

whichever is higher.

Your illness/misadventure application results will be released with your exam results.

5.6 Appealing an assessment rank

Talk to your teacher if you believe your ranking is incorrect

You will be able to find out your assessment ranks (your final position in each school course) in your *Students Online* account after the final HSC exam.

You cannot appeal your marks in individual assessment tasks, but if you feel you have been incorrectly ranked in a course, talk to your teacher immediately.

If you are still not satisfied that your ranking is correct, you can apply to your principal for a review. In this review, the school will consider whether it:

- 1. weighted its assessment tasks in line with the NESA requirements
- 2. complied with its stated assessment program when deciding your final assessment mark
- 3. miscalculated or made a clerical error when deciding your assessment mark.

If you want to apply for a review, you must do this before our cut-off date. Your school will tell you the review outcome and inform us if your assessment mark should change.

You can appeal to NESA if you are unhappy with your school's response

If you are dissatisfied with the outcome of the school's review, you can ask your principal to lodge an appeal with NESA. We will only consider whether the school's review was:

- adequate for deciding items 1 to 3 above
- done properly.

We will not revise assessment marks or rank order. If we uphold your appeal, we will ask the school to correct any errors.

Your school can provide you with an assessment appeal form. You must lodge appeals to NESA at your school by the cut-off date on the form. We will not process any appeals after this date.

6 Results

6.1 Getting your HSC results

In December, your HSC results will be available on *Students Online* and sent to you by email and SMS.

The first page of your Record of Achievement will list your result in each HSC course you completed. For Board Developed Courses with an external HSC exam, the results will report your achievement against standards that clearly describe your level of knowledge, skills and understanding.

Your credentials will be provided as a PDF on *Students Online*. You can print your credentials directly from this PDF, or apply for a printed copy from NESA for a small fee. If you are eligible for an HSC, you will receive a hard copy testamur in the mail in January.

6.2 Understanding different course records

Your Record of Achievement will list your completed courses and results for Year 11 and Year 10 on separate pages.

The following table explains the marks and records you will receive for your courses.

Course type	Marks and records
Board Developed Course	For most courses you will receive an assessment mark, an exam mark and an HSC mark, which is the rounded average of your exam mark and assessment mark.
Board Developed Course with optional HSC exam	For English Studies and Mathematics Standard 1 you will receive a grade (A to E) for your school-based assessment. If you do the optional HSC exam for the course, you will receive an exam mark. The HSC mark and performance band are based on the exam mark only.
	For VET courses, all course names and unit values will be listed. You will receive an exam mark for any VET exams you complete. The HSC mark and performance band are based on the exam mark only. You will also receive an AQF VET Certificate and transcript, or a Statement of Attainment for your achieved units of competency.
Board Developed Course with Life Skills content and outcomes	The course name and unit value will be listed if you completed the course. You will also receive a Profile of Student Achievement listing your achieved outcomes.
VET Board Endorsed Course	All course names and unit values will be listed. You will also receive an AQF VET Certificate and transcript, or a Statement of Attainment for your achieved units of competency.
Board Endorsed Course (other than VET courses)	Your assessment mark is the unmoderated mark that your school or provider submitted. This mark cannot be compared with marks for similar courses at other schools.
Course studied with an outside tutor	Your result will be reported as an exam mark and an HSC mark. Your assessment mark will only be listed if you lodged an illness/misadventure application and it was upheld.

6.3 Getting course reports or a RoSA

Course reports for each Board Developed HSC course will be available on *Students Online*. These reports will show you:

- the performance bands
- what a typical student knows and can do at each achievement level
- a graph of the mark distribution for the course.

Students will only receive a course report for English Studies, Mathematics Standard 1 or a VET Industry Curriculum Framework course if they have sat for the exam.

If you are not eligible for an HSC and are leaving school, you may still receive a RoSA. Your RoSA will show your results in all Year 10, 11 and 12 courses that you completed.

If you are not eligible for a RoSA, you will receive a Transcript of Study listing your completed courses and results, and the courses you were studying at the time you left school.

6.4 Finding out your ATAR

For information about your ATAR, please visit uac.edu.au or phone 1300 275 822 from landlines or (02) 9752 0200 from mobiles.

7 Copyright and privacy

7.1 Using your material

NESA publishes a range of educational materials based on the HSC exams to help teachers and students understand the required standards. These materials include samples of students' work, and may be in printed or electronic form.

We may use your original HSC exam responses, including performances, Language-speaking exams and submitted works, in our educational publications.

7.2 Giving your details to other organisations

The Technical Committee on Scaling calculates your ATAR for UAC. We will give the personal details and HSC results of all NSW HSC students to this committee and UAC, to undertake annual ATAR calculations

With your consent, we will also give your Year 10 and Year 11 grades to UAC to help with early offers under the Schools Recommendation Scheme. This consent is recorded on your Confirmation of Entry.

We also provide your contact details and school results to the NSW Department of Education to allow the Department to conduct research and surveys in connection with its functions. The sharing of information for this purpose is authorised by section 16 of the *Education Standards Authority Act 2013* (NSW). Neither you nor your school will be identified in any publications resulting from the research or survey. Please note that participation in surveys is optional.

Your school or TAFE and your school sector, (eg the Department of Education or Catholic Schools NSW), if applicable, can also access information about your results.

7.3 Recognising your achievement

We publish HSC merit lists on our website and give these lists to some media outlets. These lists show the name, school and course of all students who, for example, achieve an HSC mark in the top band in any course. We do not give any other students' names or results to the media.

We also give student details to a number of organisations to award prizes or scholarships or to recognise high achievement in other ways.

You can ask us to keep your details confidential. If you do, your name will not be published in our merit lists, or given to the media or any organisation that awards prizes for HSC achievement. You can download our privacy policy from our website (educationstandards.nsw.edu.au/wps/portal/nesa/mini-footer/privacy).

If you need more information on HSC privacy issues, please email Student Records at records@nesa.nsw.edu.au or phone (02) 9367 8001.